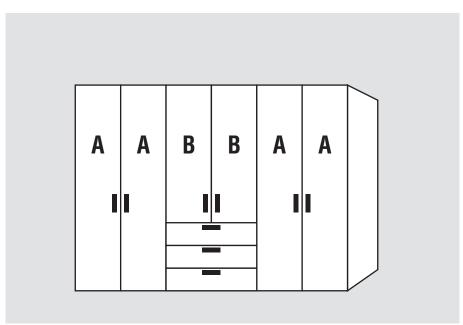


Programme summary

Complete hinged and folding door wardrobes



Hinged door wardrobes

Height: 223/240 cm

Depth/internal depth: 62/58 cm

> Width: 150-320 cm

Folding door panorama wardr.

223/240 cm Height:

Depth/internal depth: 62/58 cm

Width: 200-320 cm

Interior finish imitation birch resp. Twist linen look

NEW 2020!

Back panels, 5 mm thick

Wardrobe interior

in our **ACCESSORIES** programme

Interior of each wardrobe unit Height 223/240 cm 2 shelves 1 hanging rail

1.+2. Please select the colour of doors A and 3. Please select the colour of the drawers: 5. Please select the body colour: the colour of doors B: Price group PG 1 Polar white Price group PG 1 P9 Polar white **S9** Silk grey P9 Polar white **S9** Silk grey **Y1** Frosted terra **S9** Silk grey L1 **Y1** Frosted terra Basalt Y1 Frosted terra L1 Basalt Q9 Imitation Jackson oak L1 Basalt 09 Imitation Jackson oak M1 Imitation Sonoma oak **Q9** Imitation Jackson oak **M1** Imitation Sonoma oak **B1** Imitation platinum oak M1 Imitation Sonoma oak В1 Imitation platinum oak IJ9 Imitation Riviera oak **B1** Imitation platinum oak U9 Imitation Riviera oak Imitation macadamia nutwood U9 Imitation Riviera oak A1 Imitation macadamia nutwood Imitation dark chocolate oak A1 Imitation macadamia nutwood C9 Imitation dark chocolate oak Imitation dark chocolate oak 6. Please select the interior colour: C9 Price group PG 2 **Z1** Imitation birch* Price group PG 2 N1 Imitation Ristretto nutwood **X1** Twist linen look N1 Imitation Ristretto nutwood **G23** High-gloss white *Even when the interior colour imit. birch is selected, G23 High-gloss white G25 High-gloss magnolia the <u>drawers</u> will be supplied with an <u>interior finish in</u> G25 High-gloss magnolia Twist linen look. G28 White glass* G28 White glass* **G71** Glass silk grey* 7. Please select the handle version and colour: G71 Glass silk grey* G76 Fango glass* G76 Fango glass* Handle range see next page G98 Basalt glass* G98 Basalt glass* **G57** Grey mirror* G79 Crystal mirror* Price group PG 3 G57 Grey mirror* G129 Frosted white glass* Price group PG 3 G134 Frosted glass silk grey* G129 Frosted white glass* G134 Frosted glass silk grey* 4. Please select the type of drawers: 148 152K 153 Partially extendable drawers (standard) VG **Fully** extendable drawers (for an extra charge) *If you select the <u>doors and drawers with glass panel</u>, the support material will be supplied 152L in the matching colour decor.

in the body colour.

*If you select the <u>doors and drawers with mirrored panel,</u> the support material will be supplied

concept

concept me 200

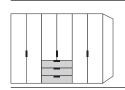
Handle range for wardrobes with hinged and folding doors

Please specify for all types your choice of handle.

	Hand	lle range 1	
Can be used for all doors and drawers angled handle colour can be selected	length 25 cm Version 148	Cannot be used for drawers with glass or mirrored front rail handle colour can be selected	length 27 cm Version 152K*
Please specify for version 148 your choice of colour: Version 301 = frosted aluminium Version 302 = chrome Version 322 = stainless steel		Cannot be used for drawers with glass or mirrored front rail handle colour can be selected	length 27 cm Version 153*
		*Please specify for handle versions 152K and 153 your choice of colour: Version 301 = frosted aluminium Version 302 = chrome Version 322 = stainless steel	

		Handle range 2	- for an extra charge	
		length 114 cm** Version		
	long rail handle colour can be selected	152L		
	Please specify for version your choice of colour: Version 301 = frosted Version 302 = chrom Version 322 = stainle			
**The long rail handle door units with full-ler version of handles (ler				

Order information for units with drawers



Drawers with glass or mirrored fronts:

Drawers with glass or mirrored fronts can **only** be ordered **with handle version 148**. Where this is the case, the wardrobe doors will also be supplied with handle version 148 automatically.



Complete hinged door wardrobes

For the wide range of colours please refer to the "Programme overview concept me 200".

All drawers are partially extendable and self-retracting with soft close effect Fully extendable for an extra charge

Drawer height H3 = approx. 25 cm

Width 150 cm

Back panels, 5 mm thick

wiatii 100	, 0111								, .
Hinged do	oor wardrobes		Height	223 cm	Height	240 cm	Extra ch. 1	Extra ch. 2	
With soft stop Internal depth 58 cr	n						for fully extendable DR	for handles from handle range 2	
100 50	Width 150 cm		W150 +	1223 D62	W150 F	H240 D62	exteriuable Dh	nanule range 2	
100 30	Width 130 Cili		W 130 1	1223 002	W 130 1	1240 D02			
A B A	3 doors 2 doors A 1 door B								
Combination of all doo		N°	75 1	50 60	72 1	50 60		95 603	
from the <u>same</u> price gr	oup		PG 1	PG 2	PG 1	PG 2			
			PG 3		PG 3		-		
Combination of doors		N°	75 1	50 80	72 1	50 80		95 603	
from different price gro	•		Basic	price:	Basic	price:			
Basic price + extra cha Extra charges see sepa	rge rate table		240.0	p	24010	, p. 1001			
50 100	Width 150 cm		W150 H	1223 D62	W150 H	1240 D62			
B A A THE	3 doors 2 doors A 1 door B 3 drawers left								
Combination of all doo		N°	75 1	50 65	72 1	50 65	95 713	95 602	
drawers from the <u>same</u>	price group		PG 1	PG 2	PG 1	PG 2			
			PG 3		PG 3		-		
Combination of doors from different price gro		N°	75 1	50 85	72 1	50 85	95 713	95 602	
Basic price + extra cha Extra charges see sepa	rge		Basic	price:	Basic	price:			

Price groups	
Price group PG 1:	Decors
Price group PG 2:	Ristretto nutwood, high-gloss, glossy glasses, crystal mirror, grey mirror
Price group PG 3:	Frosted glasses

Extra charge	in PG 1	in PG 2	in PG 3	Item no.
for each full-length 50 cm resp. 60 cm door for height 223 and 240 cm	0,-			95 680
for each short 50 cm resp. 60 cm door above the drawers for height 223 and 240 cm	0,-			95 689
for 50 cm resp. 60 cm drawers (3 pc.)	0,-			95 630



Complete hinged door wardrobes

For the wide range of colours please refer to the "Programme overview concept me 200".

All drawers are partially extendable and self-retracting with soft close effect Fully extendable for an extra charge

Drawer height H3 = approx. 25 cm

Widths 150 + 180 cm

Back panels, 5 mm thick

Widtho 100 i 100	UIII				24011	
Hinged door wardrobe	es	Height 223 cm	Height 240 cm	Extra ch. 1	Extra ch. 2	
With soft stop Internal depth 58 cm				for fully extendable DR	for handles from handle range 2	
100 50 Width 150 cm		W150 H223 D62	W150 H240 D62			
3 doors 2 doors A 1 door B 3 drawers right						
Combination of all doors A + B and	N°	75 150 66	72 150 66	95 713	95 602	
drawers from the <u>same</u> price group		PG 1 PG 2	PG 1 PG 2			
		PG 3	PG 3			
Combination of doors A + B and drawers from different price groups	S N°	75 150 86	72 150 86	95 713	95 602	
Basic price + extra charge		Basic price:	Basic price:			
Extra charges see separate table						
120 60 Width 180 cm		W180 H223 D62	W180 H240 D62			
3 doors 2 doors A 1 door B						
Combination of all doors A + B	N°	75 180 60	72 180 60		95 603	
from the <u>same</u> price group		PG 1 PG 2	PG 1 PG 2			
		PG 3	PG 3			
Combination of doors A + B from different price groups	N°	75 180 80	72 180 80		95 603	
Basic price + extra charge Extra charges see separate table		Basic price:	Basic price:			

Price groups	
Price group PG 1:	Decors
Price group PG 2:	Ristretto nutwood, high-gloss, glossy glasses, crystal mirror, grey mirror
Price group PG 3:	Frosted glasses

Extra charge	in PG 1	in PG 2	in PG 3	Item no.
for each full-length 50 cm resp. 60 cm door for height 223 and 240 cm	0,-			95 680
for each short 50 cm resp. 60 cm door above the drawers for height 223 and 240 cm	0,-			95 689
for 50 cm resp. 60 cm drawers (3 pc.)	0,-			95 630



Complete hinged door wardrobes

For the wide range of colours please refer to the "Programme overview concept me 200".

All drawers are partially extendable and self-retracting with soft close effect Fully extendable for an extra charge

Drawer height H3 = approx. 25 cm

Width 180 cm

Back panels, 5 mm thick

						0.10		- I O	
Hinged do	oor wardrobes		Height 2	23 cm	Height	240 cm	Extra ch. 1	Extra ch. 2	
With soft stop Internal depth 58 cr	n						for fully extendable DR	for handles from handle range 2	
60 120	Width 180 cm		W180 H2	23 D62	W180 H	H240 D62			
B A A III	3 doors 2 doors A 1 door B 3 drawers left								
Combination of all doo		N°	75 18	0 65	72 1	80 65	95 713	95 602	
drawers from the <u>same</u>	price group		PG 1	PG 2	PG 1	PG 2			
			PG 3		PG 3				
Combination of doors of from different price gro		N°	75 18	0 85	72 1	80 85	95 713	95 602	
Basic price + extra cha			Basic price:		Basic price:				
Extra charges see sepa	rate table								
120 60	Width 180 cm		W180 H2	23 D62	W180 H	H240 D62			
A A B 148 148 148	3 doors 2 doors A 1 door B 3 drawers right								
Combination of all doo		N°	75 18	0 66	72 1	80 66	95 713	95 602	
drawers from the <u>same</u>	price group		PG 1	PG 2	PG 1	PG 2			
			PG 3		PG 3		-		
Combination of doors of from different price gro		N°	75 18	0 86	72 1	80 86	95 713	95 602	
Basic price + extra cha Extra charges see sepa	rge		Basic p	rice:	Basic	price:			

Price groups	
Price group PG 1:	Decors
Price group PG 2:	Ristretto nutwood, high-gloss, glossy glasses, crystal mirror, grey mirror
Price group PG 3:	Frosted glasses

Extra charge	in PG 1	in PG 2	in PG 3	Item no.
for each full-length 50 cm resp. 60 cm door for height 223 and 240 cm	0,-			95 680
for each short 50 cm resp. 60 cm door above the drawers for height 223 and 240 cm	0,-			95 689
for 50 cm resp. 60 cm drawers (3 pc.)	0,-			95 630



Complete hinged door wardrobes

For the wide range of colours please refer to the "Programme overview concept me 200".

All drawers are partially extendable and self-retracting with soft close effect Fully extendable for an extra charge

Drawer height H3 = approx. 25 cm

Width 200 cm

Back panels, 5 mm thick

wiath 20	0 0111								, -
Hinged (door wardrobes		Height	223 cm	Height	240 cm	Extra ch. 1	Extra ch. 2	
With soft stop Internal depth 58	em						for fully extendable DR	for handles from handle range 2	
100 100	Width 200 cm		W200 ⊦	1223 D62	W200 H	H240 D62	exteriuable DIT	nanuic range 2	
	Width 200 oill		112001	1220 002	11200	12 10 002			
A B B A II	4 doors 2 doors A 2 doors B								
Combination of all do		N°	75 20	00 60	72 2	00 60		95 604	
from the <u>same</u> price (group		PG 1	PG 2	PG 1	PG 2			
			PG 3		PG 3				
Combination of door from different price g	s A + B	N°	75 20	00 80	72 2	00 80		95 604	
Basic price + extra ch			Basic	price:	Basic	price:			
Extra charges see sep	parate table								
100 100	Width 200 cm		W200 ⊦	1223 D62	W200 H	H240 D62			
B B A A III	4 doors 2 doors A 2 doors B 3 drawers left								
100 100 A A B B	Wardrobe can also be assembled as a mirror image!								
Combination of all do		N°	75 20	00 64	72 2	00 64	95 713	95 602	
drawers from the <u>san</u>	<u>ne</u> price group		PG 1	PG 2	PG 1	PG 2			
			PG 3		PG 3				
Combination of door		N°	75 20	00 84	72 2	00 84	95 713	95 602	
from <u>different</u> price g Basic price + extra ch Extra charges see sep	narge		Basic	price:	Basic	c price:			

Price groups	
Price group PG 1:	Decors
Price group PG 2:	Ristretto nutwood, high-gloss, glossy glasses, crystal mirror, grey mirror
Price group PG 3:	Frosted glasses

Extra charge	in PG 1	in PG 2	in PG 3	Item no.
for each full-length 50 cm resp. 60 cm door for height 223 and 240 cm	0,-			95 680
for each short 50 cm resp. 60 cm door above the drawers for height 223 and 240 cm	0,-			95 689
for 100 cm resp. 120 cm drawers (3 pc.)	0,-			95 631



Complete hinged door wardrobes

For the wide range of colours please refer to the "Programme overview concept me 200".

All drawers are partially extendable and self-retracting with soft close effect Fully extendable for an extra charge

Drawer height H3 = approx. 25 cm

Width 200 cm

Back panels, 5 mm thick

Hinged	door wardrobes		Height	223 cm	Height	240 cm	Extra ch. 1	Extra ch. 2	
With soft stop Internal depth 58 cm							for fully extendable DR	for handles from handle range 2	
50 100 50	Width 200 cm		W200 H	223 D62	W200 H	1240 D62			
A B B A THS	4 doors 2 doors A 2 doors B 3 drawers in the centre								
Combination of all d		N°	75 20	00 61	72 2	00 61	95 713	95 602	
drawers from the <u>sar</u>	<u>me</u> price group		PG 1	PG 2	PG 1	PG 2			
			PG 3		PG 3		-		
Combination of door from different price of	rs A + B and drawers	N°	75 20	00 81	72 200 81		95 713	95 602	
Basic price + extra c			Basic price:		Basic price:				
Extra charges see se	parate table								
50 100 50	Width 200 cm		W200 H	223 D62	W200 H	1240 D62			
B A A B III III III III III III III III	4 doors 2 doors A 2 doors B 3 drawers left and right								
Combination of all d		N°	75 20	00 63	72 2	00 63	95 716	95 602	
drawers from the <u>sar</u>	<u>ne</u> price group		PG 1	PG 2	PG 1	PG 2			
			PG 3		PG 3				
Combination of door from different price of	rs A + B and drawers	N°	75 20	00 83	72 2	00 83	95 716	95 602	
Basic price + extra c Extra charges see se	harge		Basic	price:	Basic	price:			

Price groups	
Price group PG 1:	Decors
Price group PG 2:	Ristretto nutwood, high-gloss, glossy glasses, crystal mirror, grey mirror
Price group PG 3:	Frosted glasses

Extra charge	in PG 1	in PG 2	in PG 3	Item no.
for each full-length 50 cm resp. 60 cm door for height 223 and 240 cm	0,-			95 680
for each short 50 cm resp. 60 cm door above the drawers for height 223 and 240 cm	0,-			95 689
for 50 cm resp. 60 cm drawers (3 pc.)	0,-			95 630
for 100 cm resp. 120 cm drawers (3 pc.)	0,-			95 631



Complete hinged door wardrobes

For the wide range of colours please refer to the "Programme overview concept me 200".

All drawers are partially extendable and self-retracting with soft close effect Fully extendable for an extra charge

Drawer height H3 = approx. 25 cm

Width 240 cm

Back panels, 5 mm thick

Hinged o	loor wardrobes		Height	223 cm	Height	240 cm	Extra ch. 1	Extra ch. 2	
With soft stop Internal depth 58 c			Height	ZZJ GIII	Height	240 GIII	for fully extendable DR	for handles from handle range 2	
120 120	Width 240 cm		W240 ⊦	1223 D62	W240	H240 D62			
A B B A	4 doors 2 doors A 2 doors B								
Combination of all do		N°	75 24	40 60	72 2	40 60		95 604	
from the <u>same</u> price g	group		PG 1	PG 2	PG 1	PG 2			
			PG 3		PG 3				
Combination of doors		N°	75 24	40 80	72 2	40 80		95 604	
from different price gr Basic price + extra ch			Basic	price:	Basic	price:			
Extra charges see sep									
120 120	Width 240 cm		W240 ⊢	1223 D62	W240 H	H240 D62			
B B A A THS THS THS THS	4 doors 2 doors A 2 doors B 3 drawers left								
120 120 A A B B B H H3	Wardrobe can also be assembled as a mirror image!								
Combination of all doors A + B and drawers from the <u>same</u> price group		N°	75 2 4 PG 1	40 64 PG 2	72 2 PG 1	40 64 PG 2	95 713	95 602	
			PG 3		PG 3				
Combination of doors from different price gr		N°	75 24	40 84	72 2	40 84	95 713	95 602	
Basic price + extra ch Extra charges see sep	arge		Basic	price:	Basic	price:			

Price groups	
Price group PG 1:	Decors
Price group PG 2:	Ristretto nutwood, high-gloss, glossy glasses, crystal mirror, grey mirror
Price group PG 3:	Frosted glasses

Extra charge	in PG 1	in PG 2	in PG 3	Item no.
for each full-length 50 cm resp. 60 cm door for height 223 and 240 cm	0,-			95 680
for each short 50 cm resp. 60 cm door above the drawers for height 223 and 240 cm	0,-			95 689
for 100 cm resp. 120 cm drawers (3 pc.)	0,-			95 631



Complete hinged door wardrobes

For the wide range of colours please refer to the "Programme overview concept me 200".

All drawers are partially extendable and self-retracting with soft close effect Fully extendable for an extra charge

Drawer height H3 = approx. 25 cm

Width 240 cm

Back panels, 5 mm thick

	<u> </u>								
Hinged do	or wardrobes		Height	223 cm	Height	240 cm	Extra ch. 1	Extra ch. 2	
With soft stop Internal depth 58 cm							for fully extendable DR	for handles from handle range 2	
60 120 60	Width 240 cm		W240 H	223 D62	W240 H	1240 D62			
I H3	4 doors 2 doors A 2 doors B 3 drawers in the centre								
Combination of all door		N°	75 24	10 61	72 2	40 61	95 713	95 602	
drawers from the <u>same</u>	price group		PG 1	PG 2	PG 1	PG 2			
			PG 3		PG 3		-		
Combination of doors A from different price grou		N°	75 240 81		72 240 81		95 713	95 602	
Basic price + extra char			Basic price:		Basic price:				
Extra charges see separ	ate table								
	Width 240 cm		W240 H	223 D62	W240 H	1240 D62			
B A A B	4 doors 2 doors A 2 doors B 3 drawers left and right								
Combination of all door		N°	75 24	10 63	72 2	40 63	95 716	95 602	
drawers from the <u>same</u>	price group		PG 1	PG 2	PG 1	PG 2			
			PG 3		PG 3				
Combination of doors A from different price grow		N°	75 24	10 83	72 2	40 83	95 716	95 602	
Basic price + extra char Extra charges see separ	ge		Basic	price:	Basic	price:			

Price groups	
Price group PG 1:	Decors
Price group PG 2:	Ristretto nutwood, high-gloss, glossy glasses, crystal mirror, grey mirror
Price group PG 3:	Frosted glasses

Extra charge	in PG 1	in PG 2	in PG 3	Item no.
for each full-length 50 cm resp. 60 cm door for height 223 and 240 cm	0,-			95 680
for each short 50 cm resp. 60 cm door above the drawers for height 223 and 240 cm	0,-			95 689
for 50 cm resp. 60 cm drawers (3 pc.)	0,-			95 630
for 100 cm resp. 120 cm drawers (3 pc.)	0,-			95 631



Complete hinged door wardrobes

For the wide range of colours please refer to the "Programme overview concept me 200".

All drawers are partially extendable and self-retracting with soft close effect Fully extendable for an extra charge

Drawer height H3 = approx. 25 cm

Width 250 cm

Back panels, 5 mm thick

Hinged o	loor wardrobes		Height	223 cm	Height	240 cm	Extra ch. 1	Extra ch. 2	
With soft stop Internal depth 58 cm				mongate in our		for fully extendable DR	for handles from handle range 2		
100 50 100	Width 250 cm		W250 H	223 D62	W250 H	H240 D62			
A B B B A	5 doors 2 doors A 3 doors B								
Combination of all do		N°	75 25	60 60	72 2	50 60		95 605	
from the <u>same</u> price g	group		PG 1	PG 2	PG 1	PG 2			
			PG 3		PG 3				
Combination of doors from different price gr		N°	75 25	50 80	72 2	50 80		95 605	
Basic price + extra ch Extra charges see sep	arge		Basic	price:	Basic	price:			
50 100 100	Width 250 cm		W250 H	223 D62	W250 H	H240 D62			
A B B A A H3 H3	5 doors 3 doors A 2 doors B 3 drawers left								
100 50 100	Wardrobe can also be assembled like this!								
B B A A A A H3 H3									
Combination of all doors A + B and drawers from the <u>same</u> price group		N°	75 2 9	60 65 PG 2	72 2 PG 1	50 65 PG 2	95 713	95 603	
			PG 3		PG 3				
Combination of doors from different price gr		N°	75 25	50 85	72 2	50 85	95 713	95 603	
Basic price + extra ch Extra charges see sep	arge		Basic	price:	Basic	price:			

Price groups	
Price group PG 1:	Decors
Price group PG 2:	Ristretto nutwood, high-gloss, glossy glasses, crystal mirror, grey mirror
Price group PG 3:	Frosted glasses

Extra charge	in PG 1	in PG 2	in PG 3	Item no.
for each full-length 50 cm resp. 60 cm door for height 223 and 240 cm	0,-			95 680
for each short 50 cm resp. 60 cm door above the drawers for height 223 and 240 cm	0,-			95 689
for 100 cm resp. 120 cm drawers (3 pc.)	0,-			95 631



Complete hinged door wardrobes

For the wide range of colours please refer to the "Programme overview concept me 200".

All drawers are partially extendable and self-retracting with soft close effect Fully extendable for an extra charge

Drawer height H3 = approx. 25 cm

Width 250 cm

Back panels, 5 mm thick

Width 200	J 0111								, -
Hinged door wardrobes			Height	223 cm	Height	240 cm	Extra ch. 1	Extra ch. 2	
With soft stop Internal depth 58 cm						for fully extendable DR	for handles from handle range 2		
100 100 50	Width 250 cm		W250 ⊦	223 D62	W250	H240 D62			
A A B B A	5 doors 3 doors A 2 doors B 3 drawers right								
100 50 100	Wardrobe can also be assembled like this!								
A A A B B III III III III III III III II									
Combination of all do		N°	75 2	50 66	72 2	50 66	95 713	95 603	
drawers from the <u>same</u>	<u>e</u> price group		PG 1	PG 2	PG 1	PG 2	_		
			PG 3		PG 3				
Combination of doors from <u>different</u> price gr		N°	75 2	50 86	72 2	50 86	95 713	95 603	
Basic price + extra cha Extra charges see sepa	arge		Basic	price:	Basic	price:			
B A A A B	Width 250 cm 5 doors 3 doors A 2 doors B 3 drawers		W250 ⊦	223 D62	W250 H	H240 D62			
	left and right		75.01	-0.00	70.0	F0.00	05.740	05.000	
Combination of all dodrawers from the same		N°	75 28 PG 1	50 63 PG 2	72 2 PG 1	50 63 PG 2	95 716	95 603	
			PG 3		PG 3				
Combination of doors A + B and drawers N from different price groups		N°	75 2	50 83	72 2	50 83	95 716	95 603	
Basic price + extra cha Extra charges see sepa	arge		Basic	price:	Basic	price:			

Price groups	
Price group PG 1:	Decors
Price group PG 2:	Ristretto nutwood, high-gloss, glossy glasses, crystal mirror, grey mirror
Price group PG 3:	Frosted glasses

Extra charge	in PG 1	in PG 2	in PG 3	Item no.
for each full-length 50 cm resp. 60 cm door for height 223 and 240 cm	0,-			95 680
for each short 50 cm resp. 60 cm door above the drawers for height 223 and 240 cm	0,-			95 689
for 50 cm resp. 60 cm drawers (3 pc.)	0,-			95 630
for 100 cm resp. 120 cm drawers (3 pc.)	0,-			95 631



Complete hinged door wardrobes

For the wide range of colours please refer to the "Programme overview concept me 200".

Back panels, 5 mm thick

Width 300 cm

Hinged door wardrobes		Height 223 cm	Height 240 cm	Extra ch. 1	Extra ch. 2	
With soft stop Internal depth 58 cm				for fully extendable DR	for handles from handle range 2	
120 60 120 Width 300 cm A B B B A 5 doors 2 doors A 3 doors B		W300 H223 D62	W300 H240 D62			
Combination of all doors A + B from the <u>same</u> price group	N°	75 302 60 PG 1 PG 2 PG 3	72 302 60 PG 1 PG 2 PG 3		95 605	
Combination of doors A + B from different price groups Basic price + extra charge Extra charges see separate table	N°	75 302 80 Basic price:	72 302 80 Basic price:		95 605	
100 100 100 Width 300 cm A A B B A A 6 doors 4 doors A 2 doors B		W300 H223 D62	W300 H240 D62			
Combination of all doors A + B from the <u>same</u> price group	N°	75 300 60 PG 1 PG 2 PG 3	72 300 60 PG 1 PG 2 PG 3		95 606	
Combination of doors A + B from different price groups Basic price + extra charge Extra charges see separate table	N°	75 300 80 Basic price:	72 300 80 Basic price:		95 606	
100 100 100 Width 300 cm A B B B B A 6 doors 2 doors A 4 doors B		W300 H223 D62	W300 H240 D62			
Combination of all doors A + B from the <u>same</u> price group	N°	75 301 60 PG 1 PG 2 PG 3	72 301 60 PG 1 PG 2 PG 3		95 606	
Combination of doors A + B from different price groups Basic price + extra charge Extra charges see separate table	N°	75 301 80 Basic price:	72 301 80 Basic price:		95 606	

Extra charge	in PG 1	in PG 2	in PG 3	Item no.
for each full-length 50 cm resp. 60 cm door for height 223 and 240 cm	0,-			95 680



Complete hinged door wardrobes

For the wide range of colours please refer to the "Programme overview concept me 200".

All drawers are partially extendable and self-retracting with soft close effect Fully extendable for an extra charge

Drawer height H3 = approx. 25 cm

Width 300 cm

Back panels, 5 mm thick

		11 : 11 000	11 : 11 040		.	
Hinged door wardrobes		Height 223 cm	Height 240 cm	Extra ch. 1	Extra ch. 2	
With soft stop Internal depth 58 cm				for fully extendable DR	for handles from handle range 2	
50 100 50 100 Width 300 cm		W300 H223 D62	W300 H240 D62			
A B B A A A A 6 doors A 4 doors A 4 doors B Hs 3 drawers left						
Wardrobe can also be assembled as a mirror image!						
Combination of all doors A + B and	N°	75 300 65	72 300 65	95 713	95 604	
drawers from the <u>same</u> price group		PG 1 PG 2	PG 1 PG 2			
		PG 3	PG 3			
Combination of doors A + B and drawers from <u>different</u> price groups	N°	75 300 85	72 300 85	95 713	95 604	
Basic price + extra charge Extra charges see separate table		Basic price:	Basic price:			
100 100 100 Width 300 cm		W300 H223 D62	W300 H240 D62			
A A B B A A G doors A 4 doors A 2 doors B HS 3 drawers in the centre						
Combination of all doors A + B and drawers from the <u>same</u> price group	N°	75 300 61 PG 1 PG 2	72 300 61 PG 1 PG 2	95 713	95 604	
		PG 3	PG 3			
Combination of doors A + B and drawers from different price groups	N°	75 300 81	72 300 81	95 713	95 604	
Basic price + extra charge Extra charges see separate table		Basic price:	Basic price:			

Price groups	
Price group PG 1:	Decors
Price group PG 2:	Ristretto nutwood, high-gloss, glossy glasses, crystal mirror, grey mirror
Price group PG 3:	Frosted glasses

Extra charge	in PG 1	in PG 2	in PG 3	Item no.
for each full-length 50 cm resp. 60 cm door for height 223 and 240 cm	0,-			95 680
for each short 50 cm resp. 60 cm door above the drawers for height 223 and 240 cm	0,-			95 689
for 100 cm resp. 120 cm drawers (3 pc.)	0,-			95 631



Complete hinged door wardrobes

For the wide range of colours please refer to the "Programme overview concept me 200".

All drawers are partially extendable and self-retracting with soft close effect Fully extendable for an extra charge

Drawer height H3 = approx. 25 cm

Width 300 cm

Back panels, 5 mm thick

Hinged door wardrobes		Height 223 cm	Height 240 cm	Extra ch. 1	Extra ch. 2	
With soft stop Internal depth 58 cm				for fully extendable DR	for handles from handle range 2	
50 100 100 50 Width 300 cm		W300 H223 D62	W300 H240 D62			
A B B B B A 6 doors 2 doors A 4 doors B His 6 drawers in the centre						
Combination of all doors A + B and	N°	75 300 62	72 300 62	95 716	95 602	
drawers from the <u>same</u> price group		PG 1 PG 2	PG 1 PG 2			
		PG 3	PG 3			
Combination of doors A + B and drawers from <u>different</u> price groups	N°	75 300 82	72 300 82	95 716	95 602	
Basic price + extra charge Extra charges see separate table		Basic price:	Basic price:			
60 120 60 60 Width 300 cm		W300 H223 D62	W300 H240 D62			
5 doors 3 doors A 2 doors B 3 drawers						
Combination of all doors A + B and	N°	75 302 63	72 302 63	95 716	95 603	
drawers from the <u>same</u> price group		PG 1 PG 2	PG 1 PG 2			
		PG 3	PG 3			
Combination of doors A + B and drawers from <u>different</u> price groups	N°	75 302 83	72 302 83	95 716	95 603	
Basic price + extra charge Extra charges see separate table		Basic price:	Basic price:			

Price groups	
Price group PG 1:	Decors
Price group PG 2:	Ristretto nutwood, high-gloss, glossy glasses, crystal mirror, grey mirror
Price group PG 3:	Frosted glasses

Extra charge	in PG 1	in PG 2	in PG 3	Item no.
for each full-length 50 cm resp. 60 cm door for height 223 and 240 cm	0,-			95 680
for each short 50 cm resp. 60 cm door above the drawers for height 223 and 240 cm	0,-			95 689
for 50 cm resp. 60 cm drawers (3 pc.)	0,-			95 630
for 100 cm resp. 120 cm drawers (3 pc.)	0,-			95 631



Complete hinged door wardrobes

For the wide range of colours please refer to the "Programme overview concept me 200".

All drawers are partially extendable and self-retracting with soft close effect Fully extendable for an extra charge

Drawer height H3 = approx. 25 cm

Width 300 cm

Back panels, 5 mm thick

Width 600 om					- u u u p u u	,
Hinged door wardrobes		Height 223 cm	Height 240 cm	Extra ch. 1	Extra ch. 2	
With soft stop Internal depth 58 cm				for fully extendable DR	for handles from handle range 2	
50 100 100 50 Width 300 cm		W300 H223 D62	W300 H240 D62			
6 doors 4 doors A 2 doors B 3 drawers 188 left and right						
Combination of all doors A + B and	N°	75 300 63	72 300 63	95 716	95 604	
drawers from the <u>same</u> price group		PG 1 PG 2	PG 1 PG 2			
		PG 3	PG 3			
Combination of doors A + B and drawers from different price groups	N°	75 300 83	72 300 83	95 716	95 604	
Basic price + extra charge		Basic price:	Basic price:			
Extra charges see separate table						
100 100 100 Width 300 cm 6 doors 2 doors A 4 doors B 3 drawers 1 His left and right		W300 H223 D62	W300 H240 D62			
Combination of all doors A + B and drawers from the <u>same</u> price group	N°	75 301 63	72 301 63	95 716	95 602	
drawers from the <u>same</u> price group		PG 1 PG 2	PG 1 PG 2			
		PG 3	PG 3			
Combination of doors A + B and drawers	N°	75 301 83	72 301 83	95 716	95 602	
from <u>different</u> price groups Basic price + extra charge Extra charges see separate table		Basic price:	Basic price:			

Price groups	
Price group PG 1:	Decors
Price group PG 2:	Ristretto nutwood, high-gloss, glossy glasses, crystal mirror, grey mirror
Price group PG 3:	Frosted glasses

Extra charge	in PG 1	in PG 2	in PG 3	Item no.
for each full-length 50 cm resp. 60 cm door for height 223 and 240 cm	0,-			95 680
for each short 50 cm resp. 60 cm door above the drawers for height 223 and 240 cm	0,-			95 689
for 50 cm resp. 60 cm drawers (3 pc.)	0,-			95 630
for 100 cm resp. 120 cm drawers (3 pc.)	0,-			95 631



Complete hinged door wardrobes

For the wide range of colours please refer to the "Programme overview concept me 200".

All drawers are partially extendable and self-retracting with soft close effect Fully extendable for an extra charge

Width 320 cm

Drawer height H3 = approx. 25 cm

Wiulii 320 tiii				l	Drawer neight H3 = approx.	25 CIT
Hinged door wardrobes		Height 223 cm	Height 240 cm	Extra ch. 1	Extra ch. 2	
With soft stop Internal depth 58 cm				for fully extendable DR	for handles from handle range 2	
60 100 100 60 Width 320 cm A B B B B A 6 doors 2 doors A 4		W320 H223 D62	W320 H240 D62			
Combination of all doors A + B from the <u>same</u> price group	N°	75 320 60 PG 1 PG 2	72 320 60 PG 1 PG 2		95 606	
Combination of doors A + B from different price groups	N°	PG 3 75 320 80	PG 3 72 320 80		95 606	
Basic price + extra charge Extra charges see separate table		Basic price:	Basic price:			
100 120 100 Width 320 cm A A B B A A 6 doors 4 doors A 4 doors A 2 doors B 1 s 3 drawers in the centre		W320 H223 D62	W320 H240 D62			
Combination of all doors A + B and drawers from the <u>same</u> price group	N°	75 320 61 PG 1 PG 2	72 320 61 PG 1 PG 2	95 713	95 604	
		PG 3	PG 3			
Combination of doors A + B and drawers from <u>different</u> price groups Basic price + extra charge Extra charges see separate table	N°	75 320 81 Basic price:	72 320 81 Basic price:	95 713	95 604	
60 100 100 60 Width 320 cm A B B B B B A 6 doors 2 doors A 118 4 doors B 118 6 drawers in the centre		W320 H223 D62	W320 H240 D62			
Combination of all doors A + B and drawers from the <u>same</u> price group	N°	75 320 62 PG 1 PG 2	72 320 62 PG 1 PG 2	95 716	95 602	
Combination of doors A + B and drawers from <u>different</u> price groups Basic price + extra charge Extra charges see separate table	Ν°	75 320 82 Basic price:	72 320 82 Basic price:	95 716	95 602	

Extra charge	in PG 1	in PG 2	in PG 3	Item no.
for each full-length 50 cm resp. 60 cm door for height 223 and 240 cm	0,-			95 680
for each short 50 cm resp. 60 cm door above the drawers for height 223 and 240 cm	0,-			95 689
for 100 cm resp. 120 cm drawers (3 pc.)	0,-			95 631



Complete hinged door wardrobes

For the wide range of colours please refer to the "Programme overview concept me 200".

All drawers are partially extendable and self-retracting with soft close effect Fully extendable for an extra charge

Drawer height H3 = approx. 25 cm

Width 320 cm

Back panels, 5 mm thick

Hinged door wardrobes		Height 223 cm	Height 240 cm	Extra ch. 1	Extra ch. 2	
With soft stop Internal depth 58 cm				for fully extendable DR	for handles from handle range 2	
60 100 100 60 Width 320 cm 6 doors 4 doors A 2 doors B 118 3 drawers 118 left and right		W320 H223 D62	W320 H240 D62			
Combination of all doors A + B and drawers from the <u>same</u> price group	N°	75 320 63 PG 1 PG 2	72 320 63 PG 1 PG 2	95 716	95 604	
Combination of doors A + B and drawers from different price groups Basic price + extra charge	N°	75 320 83 Basic price:	72 320 83 Basic price:	95 716	95 604	
Extra charges see separate table 100 120 100 Width 320 cm		W320 H223 D62	W320 H240 D62			
Combination of all doors A + B and drawers from the same price group	N°	75 321 63 PG 1 PG 2 PG 3	72 321 63 PG 1 PG 2 PG 3	95 716	95 602	
Combination of doors A + B and drawers from different price groups Basic price + extra charge Extra charges see separate table	N°	75 321 83 Basic price:	72 321 83 Basic price:	95 716	95 602	

Price groups	
Price group PG 1:	Decors
Price group PG 2:	Ristretto nutwood, high-gloss, glossy glasses, crystal mirror, grey mirror
Price group PG 3:	Frosted glasses

Extra charge	in PG 1	in PG 2	in PG 3	Item no.
for each full-length 50 cm resp. 60 cm door for height 223 and 240 cm	0,-			95 680
for each short 50 cm resp. 60 cm door above the drawers for height 223 and 240 cm	0,-			95 689
for 50 cm resp. 60 cm drawers (3 pc.)	0,-			95 630
for 100 cm resp. 120 cm drawers (3 pc.)	0,-			95 631



Complete folding door panorama wardrobes

For the wide range of colours please refer to the "Programme overview concept me 200".

Back panels, 5 mm thick

Widths 200 + 250 cm

Folding door panorama war		Height 223 cm	Height 240 cm	Extra ch. 1	Extra ch. 2	
Hinged door units with soft stop Internal depth 58 cm				for fully extendable DR	for handles from handle range 2	
Width 200 cm A B B A 4 doors 2 doors A 2 doors B		W200 H223 D62	W200 H240 D62			
Combination of all doors A + B from the <u>same</u> price group	N°	85 200 60 PG 1 PG 2 PG 3	82 200 60 PG 1 PG 2 PG 3		95 602	
Combination of doors A + B from different price groups Basic price + extra charge Extra charges see separate table	N°	85 200 80 Basic price:	82 200 80 Basic price:		95 602	
50 200 Width 250 cm A B B B A 5 doors 2 doors A 3 doors B		W250 H223 D62	W250 H240 D62			
Combination of all doors A + B from the <u>same</u> price group	N°	85 250 60 PG 1 PG 2 PG 3	82 250 60 PG 1 PG 2 PG 3		95 603	
Combination of doors A + B from different price groups Basic price + extra charge Extra charges see separate table	N°	85 250 80 Basic price:	82 250 80 Basic price:		95 603	
200 50 Width 250 cm S doors 2 doors A 3 doors B		W250 H223 D62	W250 H240 D62			
Combination of all doors A + B from the <u>same</u> price group	N°	85 251 60 PG 1 PG 2 PG 3	82 251 60 PG 1 PG 2 PG 3		95 603	
Combination of doors A + B from different price groups Basic price + extra charge Extra charges see separate table	N°	85 251 80 Basic price:	82 251 80 Basic price:		95 603	

Extra charge	in PG 1	in PG 2	in PG 3	Item no.
for each full-length 50 cm resp. 60 cm door for height 223 and 240 cm	0,-			95 680



Complete folding door panorama wardrobes

For the wide range of colours please refer to the "Programme overview concept me 200".

Back panels, 5 mm thick

Width 300 cm

Folding door panorama ward	r.	Height 223 cm	Height 240 cm	Extra ch. 1	Extra ch. 2
Hinged door units with soft stop Internal depth 58 cm				for fully extendable DR	for handles from handle range 2
50 200 50 Width 300 cm A A B B A A 6 doors 4 doors A 2 doors B		W300 H223 D62	W300 H240 D62		
Combination of all doors A + B from the <u>same</u> price group	N°	85 300 60 PG 1 PG 2 PG 3	82 300 60 PG 1 PG 2 PG 3		95 604
Combination of doors A + B from different price groups Basic price + extra charge Extra charges see separate table	N°	85 300 80 Basic price:	82 300 80 Basic price:		95 604
50 200 50 Width 300 cm A B B B B A 6 doors 2 doors A 4 doors B		W300 H223 D62	W300 H240 D62		
Combination of all doors A + B from the <u>same</u> price group	N°	85 301 60 PG 1 PG 2 PG 3	82 301 60 PG 1 PG 2 PG 3		95 604
Combination of doors A + B from different price groups Basic price + extra charge Extra charges see separate table	N°	85 301 80 Basic price:	82 301 80 Basic price:		95 604
Opening aid for folding door	e				

Opening aid for folding doors	S
-------------------------------	---

Opening aid for folding doors (set of 2)

1 y for folding door pair with left hand facing

1 x for folding door pair with left hand facing 1 x for folding door pair with right hand facing for easy movement of the folding doors to be mounted le+ri inside the wardrobe

91 089 00

Price groups	
Price group PG 1:	Decors
Price group PG 2:	Ristretto nutwood, high-gloss, glossy glasses, crystal mirror, grey mirror
Price group PG 3:	Frosted glasses

Extra charge	in PG 1	in PG 2	in PG 3	Item no.
for each full-length 50 cm resp. 60 cm door for height 223 and 240 cm	0,-			95 680



Complete folding door panorama wardrobes

For the wide range of colours please refer to the "Programme overview concept me 200".

Back panels, 5 mm thick

Width 320 cm

Folding door panorama wardr.	Height 223 cm	Height 240 cm	Extra ch. 1	Extra ch. 2	
Hinged door units with soft stop Internal depth 58 cm			for fully extendable DR	for handles from handle range 2	
60 200 60 Width 320 cm	W320 H223 D62	W320 H240 D62			
A B B B B A 6 doors 2 doors A 4 doors B					
Combination of all doors A + B from the <u>same</u> price group	85 320 60 PG 1 PG 2	82 320 60 PG 1 PG 2		95 604	
	PG 3	PG 3			
Combination of doors A + B N from different price groups	85 320 80	82 320 80		95 604	
Basic price + extra charge Extra charges see separate table	Basic price:	Basic price:			

Opening aid for folding doors	
Opening aid for folding doors (set of 2) 1 x for folding door pair with left hand facing 1 x for folding door pair with right hand facing for easy movement of the folding doors to be mounted le+ri inside the wardrobe	° 91 089 00

Price groups	
Price group PG 1:	Decors
Price group PG 2:	Ristretto nutwood, high-gloss, glossy glasses, crystal mirror, grey mirror
Price group PG 3:	Frosted glasses

Extra charge	in PG 1	in PG 2	in PG 3	Item no.
for each full-length 50 cm resp. 60 cm door for height 223 and 240 cm	0,-			95 680

Finish



drawer divider

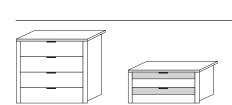
concept me 200

Drawer dividers for functional hinged door units

X1 Twist linen look			
Drawer divider		for width 50 cm	
For drawer height H3			
50 50		W41 H12,5 D49 4 compartments	
		1 compartments	
	N°	91 350 50	

Drawer divider		for width 60 cm	
For drawer height H3			
60 60		W51 H12,5 D49 6 compartments	
drawer divider	N°	91 350 60	

Drawer dividers	for width 100 cm	for width 120 cm	
For drawer height H3			
100 120 148 148 148 148 148 148 148 148 148 148	W90 H12,5 D49 8 compartments	W110 H12,5 D49 8 compartments	
drawer divider	91 350 10	91 350 12	











For practical accessories like interior drawers, tie racks and trouser holders etc. please consult our ACCESSORIES programme.

Bedroom system



concept me 200

Pelmets with side elements for hinged and folding door wardrobes

Ple	ase specify your choice of colour:		
P9	Polar white	M1	Imitation Sonoma oak
89	Silk grey	B1	Imitation platinum oak
Y1	Frosted terra	U9	Imitation Riviera oak
L1	Basalt	A1	Imitation macadamia nutwood
Q9	Imitation Jackson oak	C9	Imitation dark chocolate oak

^{*}Pelmets with side elements cannot be combined with passe partout panel sets.

*Pelmets with side elements cannot be	e combine	ed with passe partout
Pelmets for hinged door wardro	bes*	
Wardrobe depth with pelmet 64 cm Height incl. pelmet 226/243 cm		
[100 50]		W150 H3,2 D12
	N°	98 150 10
for wardrobe width 150 cm		
120 [60]		W180 H3,2 D12
(N°	98 180 10
for wardrobe width 180 cm		
100 100 50 100 50		W200 H3,2 D12
	N°	98 200 10
for wardrobe width 200 cm		
120 120 60 120 60		W240 H3,2 D12
	N°	98 240 10
for wardrobe width 240 cm		
100 50 100 50 50 50		W250 H3,2 D12
	N°	98 250 10
for wardrobe width 250 cm		
120 60 120 60 60 60		W300 H3,2 D12
for wardrobe width 300 cm with 5 doors	N°	98 303 10
100 100 100 50 100 50		W300 H3,2 D12
for wardrobe width 300 cm with 6 doors	N°	98 300 10
100 120 100 60 100 100 60		W320 H3,2 D12
for wardrobe width 320 cm	N°	98 320 10

l sets.		
Pelmets f. folding door wardrob	es*	
Wardrobe depth with pelmet 64 cm Height incl. pelmet 226/243 cm		
[] 200 []		W200 H3,2 D12
for folding door panorama wardrobes in width 200 cm	N°	98 201 10
50 200 50		W250 H3,2 D12
for folding door panorama wardrobes in width 250 cm	N°	98 251 10
[50] [200] [50]		W300 H3,2 D12
for folding door panorama wardrobes in width 300 cm	N°	98 301 10
60 200 60		W320 H3,2 D12
for folding door panorama wardrobes in width 320 cm	N°	98 321 10



Pelmets with passe partout for hinged door wardrobes

Plea	ase specify your choice of colour:		
P9	Polar white	M1	Imitation Sonoma oak
S9	Silk grey	B1	Imitation platinum oak
Y1	Frosted terra	U9	Imitation Riviera oak
L1	Basalt	A1	Imitation macadamia nutwood
Q9	Imitation Jackson oak	C9	Imitation dark chocolate oak

Pelmets with passe partout	for height 223 cm	for height 240 cm	Extra	Extra charges for lightings			
Wardrobe depth with passe partout 68 cm	Version 1:	Version 1:	Version 2: Top lighting	Version 3: Left + right	Version 4: Top + left + right		
	without lighting	without lighting	only (in pelmet)	lighting <u>only</u>	lighting		
[100 50]	W154 H227 D12	W154 H244 D12					
for wardrobe width 150 cm	° 98 155 10	98 152 10	95 415	95 690	95 515		
120 60	W184 H227 D12	W184 H244 D12					
for wardrobe width 180 cm	° 98 185 10	98 182 10	95 418	95 690	95 518		
100 100 50 100 50	W204 H227 D12	W204 H244 D12					
for wardrobe width 200 cm	° 98 205 10	98 202 10	95 420	95 690	95 520		
120 120 60 120 60	W244 H227 D12	W244 H244 D12					
for wardrobe width 240 cm	° 98 245 10	98 242 10	95 424	95 690	95 524		
[100 50 100 50 50 50	W254 H227 D12	W254 H244 D12					
for wardrobe width 250 cm	° 98 255 10	98 252 10	95 425	95 690	95 525		

4 versions of passe partout panels for hinged door wardrobes

All passe partout panels for hinged door wardrobes are available in the following 4 versions:



Version 1 – standard: pelmet panel on top and passe partout panels on the left and right without lighting



Version 2 – extra charge: pelmet panel on top with LED lightband*, passe partout panels on the left and right without lighting



Version 3 – extra charge: pelmet panel on top without lighting, passe partout panels on the left and right with LED light-band*



Version 4 – extra charge: pelmet panel on top and passe partout panels on the left and right with LED light-band*

^{*}Dimmable LED light-band (A+; BEL122-Wessel) with unexchangeable lamps, activation via remote control


Pelmets with passe partout for hinged door wardrobes

Plea	se specify your choice of colour:		
P9	Polar white	M1	Imitation Sonoma oak
S9	Silk grey	B1	Imitation platinum oak
Y1	Frosted terra	U9	Imitation Riviera oak
L1	Basalt	A1	Imitation macadamia nutwood
Q9	Imitation Jackson oak	C9	Imitation dark chocolate oak


Pelmets with passe partout	for height 223 cm	for height 240 cm	Extra charges for lightings			
Wardrobe depth with passe partout 68 cm	Version 1:	Version 1:	Version 2: Top lighting	Version 3: Left + right	Version 4: Top + left + right	
	without lighting	without lighting	only (in pelmet)	lighting <u>only</u>	lighting	
120 60 120 60 60 60	W304 H227 D12	W304 H244 D12				
for wardrobe width 300 cm with 5 doors	98 305 12	98 302 12	95 430	95 690	95 530	
100 100 100 50 100 50	W304 H227 D12	W304 H244 D12				
for wardrobe width 300 cm with 6 doors	98 305 10	98 302 10	95 430	95 690	95 530	
100 120 100 60 100 100 60	W324 H227 D12	W324 H224 D12				
for wardrobe width 320 cm	98 325 10	98 322 10	95 432	95 690	95 532	

4 versions of passe partout panels for hinged door wardrobes

All passe partout panels for hinged door wardrobes are available in the following 4 versions:




Version 1 – standard:
pelmet panel on top and
passe partout panels on the left and
right without lighting



Version 2 – extra charge: pelmet panel on top with LED lightband*, passe partout panels on the left and right without lighting



Version 3 – extra charge: pelmet panel on top without lighting, passe partout panels on the left and right with LED light-band*



Version 4 – extra charge:
pelmet panel on top and
passe partout panels on the left and
right with LED light-band*

Set of passe partout panels

Plea	se specify your choice of colour:		
P9	Polar white	M1	Imitation Sonoma oak
S9	Silk grey	B1	Imitation platinum oak
Y1	Frosted terra	U9	Imitation Riviera oak
L1	Basalt	A1	Imitation macadamia nutwood
Q9	Imitation Jackson oak	C9	Imitation dark chocolate oak

Passe p	partout panels		for wardrobe H 223 cm		for wardrobe H 240 cm			
For framing of the sides of the whole wardrobe combination		without lighting		with LED light-band*	without lighting	with LED light-band*		
THE STATE OF THE S	passe partout panels (set of 2) left and right	Ν°	W2x1,6 H223 D10 98 005 01	W2x1,6 H223 D10 98 005 02	W2x1,6 H240 D10 98 002 01	W2x1,6 H240 D10 98 002 02		

^{*}Dimmable LED light-band (A+; BEL122-Wessel) with unexchangeable lamps, activation via remote control

^{*}Dimmable LED light-band (A+; BEL122-Wessel) with unexchangeable lamps, activation via remote control

Bedroom system



concept me 200

Pelmets with passe partout for folding door panorama wardrobes

Plea	se specify your choice of colour:				
P9	Polar white	Q9	Imitation Jackson oak	A1	Imitation macadamia nutwood
89	Silk grey	M1	Imitation Sonoma oak	C9	Imitation dark chocolate oak
Y1	Frosted terra	B1	Imitation platinum oak		
L1	Basalt	U9	Imitation Riviera oak		


Pelmets with passe parto	ut	for height 223 cm	for height 240 cm	Extra	Extra charges for lightings			
Wardrobe depth with passe partout (68 cm	Version 1: without lighting	Version 1: without lighting	Version 2: Top lighting only (in pelmet)	Version 3: Left + right lighting only	Version 4: <u>Top + left + right</u> lighting		
for folding door panorama wardrobe in width 200 cm	N° es	W204 H227 D12 98 205 11	W204 H244 D12 98 202 11	95 420	95 690	95 520		
for folding door panorama wardrobe in width 250 cm	N° es	W254 H227 D12 98 255 11	W254 H244 D12 98 252 11	95 425	95 690	95 525		
for folding door panorama wardrobe in width 300 cm	N° es	W304 H227 D12 98 305 11	W304 H244 D12 98 302 11	95 430	95 690	95 530		
for folding door panorama wardrobe in width 320 cm	N° es	W324 H227 D12 98 325 11	W324 H224 D12 98 322 11	95 432	95 690	95 532		

4 versions of passe partout panels for folding door wardrobes

All passe partout panels for folding door wardrobes are available in the following 4 versions:




Version 1 – standard: pelmet panel on top and passe partout panels on the left and right without lighting



Version 2 – extra charge: pelmet panel on top with LED lightband*, passe partout panels on the left and right without lighting



Version 3 – extra charge: pelmet panel on top without lighting, passe partout panels on the left and right with LED light-band*



Version 4 – extra charge: pelmet panel on top and passe partout panels on the left and right with LED light-band*

4-channel remote control

	4-channel remote control		
			W5,5 H8 D1
<u></u>	4-channel remote control for operating (on/off/dim) up to max. 4 different furniture components with LED lighting	Ν°	99 049 00

This enables you to switch the LED lights on or off and dim them individually or in any combination you like using just one (!) remote control.

<u>Please note:</u> not suitable for lighting sets with foot, touch or bedside switches, lights powered by rechargeable batteries, and lights with sensor switches.

	4-channel remote control		
	4-channel remote control		W5,5 H8 D1
+ Converter	and Bluetooth converter for operating (on/off/dim) up to max. 4 different furniture components with LED lighting and/or for operating via smartphone app	N°	99 050 00

This enables you to switch the LED lights on or off and dim them individually or in any combination you like using just one (!) remote control **as well as the smartphone app.**

<u>Please note:</u> not suitable for lighting sets with foot, touch or bedside switches, lights powered by rechargeable batteries, and lights with sensor switches.

^{*}Dimmable LED light-band (A+; BEL122-Wessel) with unexchangeable lamps, activation via remote control