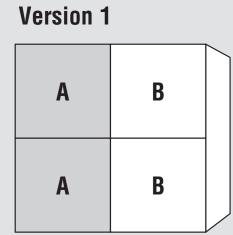




concept me 310

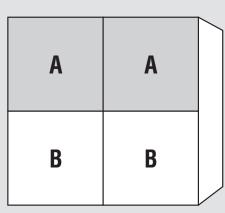
Sliding door wardrobes with one horizontal lattice bar

Without shelf unit



Door panels A left Door panels B right

Version 2



Door panels A top Door panels B bottom

Sliding door wardrobes

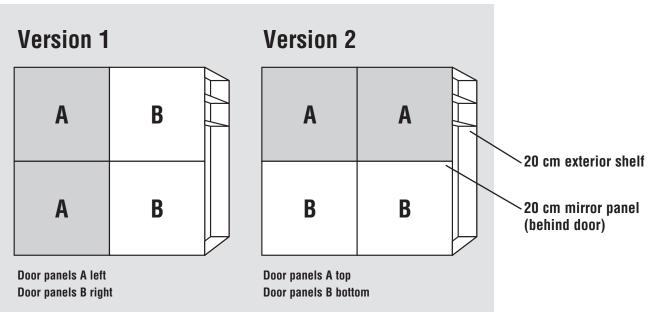
Height: 223/240 cm Depth/internal depth: 69/58 cm Width: 200-320 cm

Interior finish imitation birch resp. Twist linen look

NEW 2020! Back panels, 5 mm thick

Wardrobe interior in our ACCESSORIES programme

With shelf unit





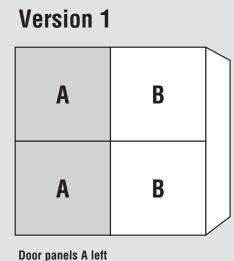


Bedroom system concept me 310

Programme summary

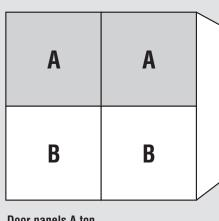
Sliding door wardrobes with one horizontal lattice bar

Without shelf unit



Door panels B right

Version 2



Door panels A top **Door panels B bottom**

Sliding door wardrobes

223/240 cm Height: Depth/internal depth: Width:

69/58 cm 200-320 cm

Interior finish imitation birch resp. Twist linen look

NEW 2020!

Back panels, 5 mm thick

Wardrobe interior in our ACCESSORIES programme

> Interior of each wardrobe unit Height 223/240 cm 2 shelves 1 hanging rail

| 1.+2. Select the colour of the door panels A and the colour of the door panels B: | 3. Please select the body colour: | 5. Please select the colour of the handle fitments and door lattice bars: | | | |
|---|--|--|--|--|--|
| Price group PG 1 P9 Polar white S9 Silk grey Y1 Frosted terra L1 Basalt Q9 Imitation Jackson oak M1 Imitation Sonoma oak B1 Imitation platinum oak U9 Imitation Riviera oak A1 Imitation macadamia nutwood | P9 Polar white S9 Silk grey Y1 Frosted terra L1 Basalt Q9 Imitation Jackson oak M1 Imitation Sonoma oak B1 Imitation platinum oak U9 Imitation Riviera oak A1 Imitation macadamia nutwood C9 Imitation dark chocolate oak | 301 frosted aluminium 302 chrome 322 stainless steel 314 Polar white 367 Silk grey 385 Frosted terra 389 Basalt 390 Imitation Jackson oak 334 Imitation Sonoma oak 368 Imitation platinum oak | | | |
| C9 Imitation dark chocolate oak Price group PG 2 N1 Imitation Ristretto nutwood G23 High-gloss white G25 High-gloss magnolia | 4. Please select the interior colour: Z1 Imitation birch X1 Twist linen look | 366 Imitation Riviera oak364 Imitation macadamia nutwood386 Imitation dark chocolate oak | | | |
| G28 White glass G71 Glass silk grey G76 Fango glass G98 Basalt glass G79 Crystal mirror G57 Grey mirror | | | | | |
| Price group PG 3 G129 Frosted white glass G134 Frosted glass silk grey | | | | | |



2020

Bedroom system

Height 223/240 cm

Sliding door wardrobes with one horizontal lattice bar

For the wide range of colours please refer to the

"Programme overview concept me 310".

Interior of each wardrobe section: 2 shelves 1 hanging rail

Width 200 cm – without shelf unit

| Sliding door wardrobes Internal depth 58 cm | | H | eight 223 c | m | Н | eight 240 o | cm | |
|---|----|---------------------|---------------------|------|------------------|---------------------|------|--|
| 100 100 Width 200 cm | | V | V200 H223 D6 | ;9 | ١ | N200 H240 D6 | 69 | |
| A B Version 1 2 doors 2 door panels A left 2 door panels B right | | Can also be assembl | | | oled as a mirror | rimage | | |
| Combination of door panels A + B | N° | | 35 200 20 | | | 32 200 20 | | |
| from the <u>same</u> price group | | PG 1 | PG 2 | PG 3 | PG 1 | PG 2 | PG 3 | |
| Combination of door panels A + B from different price groups | N° | | 35 200 21 | | | 32 200 21 | | |
| Basic price + extra charge Extra charges see separate table | | | Basic price: | | | Basic price: | | |
| 100 100 Width 200 cm | | v | V200 H223 D6 | ;9 | ١ | N200 H240 D6 | 69 | |
| A A B B Version 2 2 doors 2 door panels A top 2 door panels B botto | om | | | | | | | |
| Combination of door panels A + B | N° | | 35 200 30 | | | 32 200 30 | | |
| from the <u>same</u> price group | | PG 1 | PG 2 | PG 3 | PG 1 | PG 2 | PG 3 | |
| Combination of door panels A + B | N° | | 35 200 31 | | | 32 200 31 | | |
| from <u>different</u> price groups Basic price + extra charge Extra charges see separate table | | | Basic price: | | | Basic price: | | |

| Price groups | |
|-------------------|--|
| Price group PG 1: | Decors |
| Price group PG 2: | Ristretto nutwood, high-gloss, glossy glasses, crystal mirror, grey mirror |
| Price group PG 3: | Frosted glasses |

Extra charges for "concept me 310" wardrobes for a combination of door panels A and B from different price groups:

| Extra charge | in PG 1 | in PG 2 | in PG 3 | Item no. |
|--|---------|---------|---------|----------|
| for each 100 cm door panel for height 223 and 240 cm | 0,- | | | 95 694 |
| | | | | |

| Cushion fittings | | Cushion fittings | | | |
|--|----|------------------|---|----|-----------|
| | | | | | |
| Cushion fittings (set of 2) for sliding doors for an additional soft stop of both outer doors | N° | 91 257 18 | Additional opening and anti-collision cushioning for all wardrobes with 2 doors pulls the doors into the "open" position and dampens the interaction of the doors | N° | 91 262 18 |



Bedroom system concept me 310

Height 223/240 cm

Sliding door wardrobes with one horizontal lattice bar

For the wide range of colours please refer to the

"Programme overview concept me 310".

Interior of each wardrobe section: 2 shelves 1 hanging rail

Width 240 cm – without shelf unit

| Sliding door wardrobes Internal depth 58 cm | 1 | H | eight 223 o | m | Н | eight 240 (| cm | |
|---|----|---------------------|--------------|------|------------------|--------------------|------|--|
| 120 120 Width 240 cm | | 1 | W240 H223 D6 | ;9 | ١ | W240 H240 D | 69 | |
| A B Version 1 2 doors 2 door panels A left 2 door panels B right | | Can also be assembl | | | oled as a mirroi | r image | | |
| | N° | | 35 240 20 | | | 32 240 20 |) | |
| from the <u>same</u> price group | | PG 1 | PG 2 | PG 3 | PG 1 | PG 2 | PG 3 | |
| | N° | | 35 240 21 | | | 32 240 21 | | |
| from <u>different</u> price groups Basic price + extra charge Extra charges see separate table | | | Basic price: | | | Basic price: | | |
| 120 120 Width 240 cm | | 1 | W240 H223 D6 | ;9 | ١ | W240 H240 D | 69 | |
| AABBBBConservation< | | | | | | | | |
| | N° | | 35 240 30 | | | 32 240 30 | | |
| from the <u>same</u> price group | | PG 1 | PG 2 | PG 3 | PG 1 | PG 2 | PG 3 | |
| Combination of door panels A + B | N° | | 35 240 31 | | | 32 240 31 | | |
| from <u>different</u> price groups Basic price + extra charge Extra charges see separate table | | | Basic price: | | | Basic price: | | |

| Price groups | |
|-------------------|--|
| Price group PG 1: | Decors |
| Price group PG 2: | Ristretto nutwood, high-gloss, glossy glasses, crystal mirror, grey mirror |
| Price group PG 3: | Frosted glasses |

Extra charges for "concept me 310" wardrobes for a combination of door panels A and B from different price groups:

| Extra charge | in PG 1 | in PG 2 | in PG 3 | ltem no. |
|--|---------|---------|---------|----------|
| for each 120 cm door panel for height 223 and 240 cm | 0,- | | | 95 695 |
| | | | | |

| Cushion fittings | | Cushion fittings | | | |
|--|----|------------------|---|----|-----------|
| | | | | | |
| Cushion fittings (set of 2) for sliding doors for an additional soft stop of both outer doors | N° | 91 257 18 | Additional opening and anti-collision cushioning for all wardrobes with 2 doors pulls the doors into the "open" position and dampens the interaction of the doors | N° | 91 262 18 |

All specified sizes in cm are approximative! We reserve the right to make technical changes and poss. printing mistakes!

2020



Bedroom system CONCEPT ME 310

Height 223/240 cm

Sliding door wardrobes with one horizontal lattice bar

For the wide range of colours please refer to the

"Programme overview concept me 310".

Interior of each wardrobe section: 2 shelves 1 hanging rail

Back panels, 5 mm thick

Width 280 cm – without shelf unit

| Sliding door wardrobes Internal depth 58 cm | | Н | eight 223 c | m | Н | eight 240 (| cm | |
|--|----|----------------------|---------------------|------|------------------|--------------------|------|--|
| 80 120 80 Width 280 cm | | 1 | W280 H223 D6 | 9 | ١ | N280 H240 D | 69 | |
| A B A B A B Version 1 2 doors 2 door panels A left 2 door panels B right | | Can also be assemble | | | oled as a mirror | r image | | |
| | N° | | 35 280 20 | | | 32 280 20 | | |
| from the <u>same</u> price group | | PG 1 | PG 2 | PG 3 | PG 1 | PG 2 | PG 3 | |
| Combination of door panels A + B from <u>different</u> price groups | N° | | 35 280 21 | | | 32 280 21 | | |
| Basic price + extra charge Extra charges see separate table | | | Basic price: | | | Basic price: | | |
| 80 120 80 Width 280 cm | | | W280 H223 D6 | 9 | ١ | N280 H240 D | 69 | |
| A A B B Version 2 2 doors 2 door panels A top 2 door panels B bottom | | | | | | | | |
| | N° | | 35 280 30 | | | 32 280 30 |) | |
| from the <u>same</u> price group | | PG 1 | PG 2 | PG 3 | PG 1 | PG 2 | PG 3 | |
| Combination of door panels A + B | N° | | 35 280 31 | | | 32 280 31 | | |
| from <u>different</u> price groups Basic price + extra charge | | | Basic price: | | | Basic price: | | |
| Extra charges see separate table | _ | | | | | | | |

| Price groups | |
|-------------------|--|
| Price group PG 1: | Decors |
| Price group PG 2: | Ristretto nutwood, high-gloss, glossy glasses, crystal mirror, grey mirror |
| Price group PG 3: | Frosted glasses |

Extra charges for "concept me 310" wardrobes for a combination of door panels A and B from different price groups:

| Extra charge | in PG 1 | in PG 2 | in PG 3 | Item no. |
|--|---------|---------|---------|----------|
| for each 140 cm door panel for height 223 and 240 cm | 0,- | | | 95 696 |
| | | | | |

| Cushion fittings | | Cushion fittings | | | |
|--|----|------------------|---|----|-----------|
| | | | | | |
| Cushion fittings (set of 2) for sliding doors for an additional soft stop of both outer doors | N° | 91 257 18 | Additional opening and anti-collision cushioning for all wardrobes with 2 doors pulls the doors into the "open" position and dampens the interaction of the doors | N° | 91 262 18 |



Bedroom system concept me 310

Height 223/240 cm

Sliding door wardrobes with one horizontal lattice bar

For the wide range of colours please refer to the

"Programme overview concept me 310".

Interior of each wardrobe section: 2 shelves 1 hanging rail

Width 320 cm – without shelf unit

| Sliding door wardrobes Internal depth 58 cm | | Height 223 (| cm | H | eight 240 | cm | |
|--|------|---------------------|---------------|------------------|--------------------|------|--|
| 100 120 100 Width 320 cm | | W320 H223 D6 | 59 | V | V320 H240 D | 69 | |
| A B Version 1 2 doors 2 door panels A left 2 door panels B right | | Can a | lso be assemi | oled as a mirror | image | | |
| | 0 | 35 320 20 | | | 32 320 20 | | |
| from the <u>same</u> price group | PG 1 | PG 2 | PG 3 | PG 1 | PG 2 | PG 3 | |
| | 0 | 35 320 21 | | | 32 320 21 | | |
| from <u>different</u> price groups Basic price + extra charge Extra charges see separate table | | Basic price: | | | Basic price: | | |
| 100 120 100 Width 320 cm | | W320 H223 De | 69 | V | V320 H240 D | 69 | |
| A A B B B B Version 2 2 doors 2 door panels A top 2 door panels B bottom | | | | | | | |
| | 0 | 35 320 30 | | | 32 320 30 | | |
| from the <u>same</u> price group | PG 1 | PG 2 | PG 3 | PG 1 | PG 2 | PG 3 | |
| | 0 | 35 320 31 | | | 32 320 31 | | |
| from <u>different</u> price groups Basic price + extra charge Extra charges see separate table | | Basic price: | | | Basic price: | | |

| Price groups | |
|-------------------|--|
| Price group PG 1: | Decors |
| Price group PG 2: | Ristretto nutwood, high-gloss, glossy glasses, crystal mirror, grey mirror |
| Price group PG 3: | Frosted glasses |

Extra charges for "concept me 310" wardrobes for a combination of door panels A and B from different price groups:

| Extra charge | in PG 1 | in PG 2 | in PG 3 | Item no. |
|--|---------|---------|---------|----------|
| for each 160 cm door panel for height 223 and 240 cm | 0,- | | | 95 697 |
| | | | | |

| Cushion fittings | | Cushion fittings | | | |
|--|----|------------------|---|----|-----------|
| | | | | | |
| Cushion fittings (set of 2) for sliding doors for an additional soft stop of both outer doors | N° | 91 257 18 | Additional opening and anti-collision cushioning for all wardrobes with 2 doors pulls the doors into the "open" position and dampens the interaction of the doors | N° | 91 262 18 |

All specified sizes in cm are approximative! We reserve the right to make technical changes and poss. printing mistakes!

2020





concept me 310 Height 223/240 cm

Cannot be used for sliding door wardrobes with 20 cm exterior

shelf

Pelmets with passe partout for sliding door wardrobes

| Plea | ase specify your choice of colour: | |
|------------|------------------------------------|----|
| P9 | Polar white | M1 |
| S 9 | Silk grey | B1 |
| Y1 | Frosted terra | U9 |
| L1 | Basalt | A1 |
| Q9 | Imitation Jackson oak | C9 |

Imitation Sonoma oak Imitation platinum oak Imitation Riviera oak Imitation macadamia nutwood Imitation dark chocolate oak

*Dimmable LED lighting (A+; BEL36-Koch) with unexchangeable lamps, activation via remote control

| Pelmets w | vith passe partout | | for wardrob | ie H 223 cm | for wardrobe H 240 cm | | |
|---|------------------------------|----|--|----------------------------------|-----------------------|----------------------------------|--|
| Wardrobe depth with passe partout 72 cm | | cm | without with lighting LED lighting* | | without lighting | with LED lighting* | |
| | | | W210 H228 D18 | W210 H228 D18 2 lights | W210 H245 D18 | W210 H245 D18 2 lights | |
| | for wardrobe width 200 cm | N° | 98 205 03 | 98 205 07 | 98 202 03 | 98 202 07 | |
| | | | W250 H228 D18 | W250 H228 D18 2 lights | W250 H245 D18 | W250 H245 D18 2 lights | |
| | for wardrobe width 240 cm | N° | 98 245 03 | 98 245 07 | 98 242 03 | 98 242 07 | |
| 80 120 80 | | | W290 H228 D18 | W290 H228 D18 2 lights | W290 H245 D18 | W290 H245 D18 2 lights | |
| | for wardrobe width 280 cm | N° | 98 285 03 | 98 285 07 | 98 282 03 | 98 282 07 | |
| | | | W330 H228 D18 | W330 H228 D18 2 lights | W330 H245 D18 | W330 H245 D18 2 lights | |
| | for wardrobe width 320 cm | N° | 98 325 03 | 98 325 07 | 98 322 03 | 98 322 07 | |

| LED light columns | LED | light | CO | lumns |
|-------------------|-----|-------|----|-------|
|-------------------|-----|-------|----|-------|

| Please specify your choice of colour: | | | | | |
|---|----------------------------|--|--------|----------|--|
| P9Polar whiteS9Silk greyY1Frosted terraL1BasaltQ9Imitation Jackson oak | M1 B1 U9 A1 C9 | Imitation Sonoma oak Imitation platinum oak Imitation Riviera oak Imitation macadamia nutwood Imitation dark chocolate oak | | | |
| LED light columns | | Height 223 cm | Height | 240 cm | |
| For framing of the sides of the whole wardrobe combination | | | | | |
| | | W2x3.2 H223 D12 | W2x3.2 | H240 D12 | |
| LED light column* (set of 2) left and right | N° | 97 998 01 | 97 99 | 99 01 | *Dimmable LED light column (A+; BEL118-Wessel) with unexchangeable lamps, activation via remote control |
| | | | | | |
| | | | | | |
| When using the LED light column the wardrobes cannot be equipped with a pelmet. | | | | | |

Programme summary

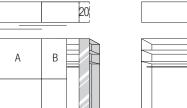
Sliding door wardrobes with 20 cm exterior shelf and one horizontal lattice bars

Sliding door wardrobes With shelf unit 223/240 cm Height: Depth/internal depth: 69/58 cm Width: 200-320 cm Version 1 Version 2 Interior finish imitation birch resp. **Twist linen look** NEW 2020! Back panels, 5 mm thick A B Α A Wardrobe interior in our ACCESSORIES programme 20 cm exterior shelf Α B B B 20 cm mirror panel (behind door) **Door panels A left** Door panels A top Interior of each **Door panels B right** Door panels B bottom wardrobe unit Height 223/240 cm 2 shelves 1 hanging rail 1.+2. Select the colour of the door panels A 3. Please select the colour of the body and the 5. Please select the colour 20 cm exterior shelf: of the handle fitments and door lattice bars: and the colour of the door panels B: Price group PG 1 P9 Polar white 301 frosted aluminium P9 Polar white **S9** Silk grey 302 chrome Silk grey **S**9 Y1 Frosted terra 322 Stainless steel Y1 Frosted terra L1 Basalt 314 Polar white Q9 Imitation Jackson oak L1 Basalt 367 Silk grey Q9 Imitation Jackson oak M1 Imitation Sonoma oak 385 Frosted terra M1 Imitation Sonoma oak **B1** Imitation platinum oak 389 Basalt **B1** Imitation platinum oak U9 Imitation Riviera oak 390 Imitation Jackson oak U9 Imitation Riviera oak A1 Imitation macadamia nutwood 334 Imitation Sonoma oak A1 Imitation macadamia nutwood **C9** Imitation dark chocolate oak 368 Imitation platinum oak C9 366 Imitation Riviera oak Imitation dark chocolate oak 364 Imitation macadamia nutwood 4. Please select the interior colour: Price group PG 2 386 Imitation dark chocolate oak N1 Imitation Ristretto nutwood **Z1** Imitation birch X1 Twist linen look G23 High-gloss white G25 High-gloss magnolia

- $\textbf{G28} \hspace{0.1in} \text{White glass} \hspace{0.1in}$
- G71 Glass silk grey
- G76 Fango glass
- **G98** Basalt glass
- G79 Crystal mirror
- **G57** Grey mirror

Price group PG 3

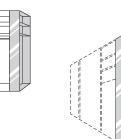
- **G129** Frosted white glass
- **G134** Frosted glass silk grey



Basic equipment of the 20 cm exterior shelf 2 x shelf, width 55 cm, depth 18 cm, 32 mm thick

1 x crystal mirror panel, width 20 cm

8



20

concept

Bedroom system **Concept me 310**

Height 223/240 cm

Sliding door wardrobes with 20 cm exterior shelf and one horizontal lattice bars

For the wide range of colours please refer to the

"Programme overview concept me 310".

Interior of each wardrobe section: 2 shelves 1 hanging rail

Width 200 cm – with shelf unit

1 hanging rail Back panels, 5 mm thick

| | | | | | | | | • |
|---|---------|------|---------------|------|------|--------------|------|---|
| Sliding door wardrobes | | H | leight 223 ci | n | H | eight 240 (| cm | |
| Internal depth 58 cm | | | | | | | | |
| 20 80 100 Width 200 cm with 20 cm exterior A B 2 doors 2 doors A B 2 doors 2 door panels A left 2 door panels B right 2 door panels B right 2 door panels B right | shelf I | | W200 H223 D69 | | , | W200 H240 D6 | 69 | |
| Combination of door panels A + B | N° | | 35 200 22 | | | 32 200 22 | | |
| from the <u>same</u> price group | | PG 1 | PG 2 | PG 3 | PG 1 | PG 2 | PG 3 | |
| Combination of door panels A + B from <u>different</u> price groups | N° | | 35 200 23 | | | 32 200 23 | | |
| Basic price + extra charge Extra charges see separate table | | | Basic price: | | | Basic price: | | |
| 100 80 20 Width 200 cm with 20 cm with 20 cm with 20 cm | shelf ı | | W200 H223 D69 |) | | W200 H240 D6 | 69 | |
| A B Version 1 2 doors 2 door panels A left 2 door panels B right | | | | | | | | |
| Combination of door panels A + B | N° | | 35 200 28 | | | 32 200 28 | | |
| from the <u>same</u> price group | | PG 1 | PG 2 | PG 3 | PG 1 | PG 2 | PG 3 | |
| Combination of door panels A + B from <u>different</u> price groups | N° | | 35 200 29 | | | 32 200 29 | | |
| Basic price + extra charge Extra charges see separate table | | | Basic price: | | | Basic price: | | |

| Price groups | |
|-------------------|--|
| Price group PG 1: | Decors |
| Price group PG 2: | Ristretto nutwood, high-gloss, glossy glasses, crystal mirror, grey mirror |
| Price group PG 3: | Frosted glasses |

Extra charges for "concept me 310" wardrobes for a combination of door panels A and B from different price groups:

| Extra charge | in PG 1 | in PG 2 | in PG 3 | Item no. |
|--|---------|---------|---------|----------|
| for each 100 cm door panel for height 223 and 240 cm | 0,- | | | 95 694 |
| | | | | |

| Cushion fittings | | | Cushion fittings | | |
|--|----|-----------|---|----|-----------|
| | | | | | |
| Cushion fittings (set of 2) for sliding doors for an additional soft stop of both outer doors | N° | 91 257 18 | Additional opening and anti-collision cushioning for all wardrobes with 2 doors pulls the doors into the "open" position and dampens the interaction of the doors | N° | 91 262 18 |

Bedroom system **Concept me 310**

Height 223/240 cm

Sliding door wardrobes with 20 cm exterior shelf and one horizontal lattice bars

For the wide range of colours please refer to the

"Programme overview concept me 310".

Interior of each wardrobe section: 2 shelves 1 hanging rail

Width 200 cm – with shelf unit

1 hanging rail Back panels, 5 mm thick

| Sliding door wardrobes Internal depth 58 cm | | ł | leight 223 ci | n | H | eight 240 c | m | |
|---|-------|------------|----------------------|------|------|---------------------|------|--|
| 20 80 100 Width 200 cm with 20 cm exterior A A Version 2 B B 2 doors 2 door panels A top 2 door panels B bottom | | left | W200 H223 D69 | | | W200 H240 D6 | 9 | |
| Combination of door panels A + B | N° | | 35 200 32 | | | 32 200 32 | | |
| from the <u>same</u> price group | | PG 1 | PG 2 | PG 3 | PG 1 | PG 2 | PG 3 | |
| Combination of door panels A + B from different price groups | N° | | 35 200 33 | | | 32 200 33 | | |
| Basic price + extra charge Extra charges see separate table | | | Basic price: | | | Basic price: | | |
| 100 80 20 Width 200 cm with 20 cm exterior | shelf | riaht | W200 H223 D69 | | | W200 H240 D6 | 9 | |
| A A B B B B Version 2 2 doors 2 door panels A top 2 door panels B bottom | | - - | | | | | | |
| Combination of door panels A + B | N° | | 35 200 38 | | | 32 200 38 | | |
| from the <u>same</u> price group | | PG 1 | PG 2 | PG 3 | PG 1 | PG 2 | PG 3 | |
| Combination of door panels A + B from <u>different</u> price groups | N° | | 35 200 39 | | | 32 200 39 | | |
| Basic price + extra charge Extra charges see separate table | | | Basic price: | | | Basic price: | | |

| Price groups | |
|-------------------|--|
| Price group PG 1: | Decors |
| Price group PG 2: | Ristretto nutwood, high-gloss, glossy glasses, crystal mirror, grey mirror |
| Price group PG 3: | Frosted glasses |

Extra charges for "concept me 310" wardrobes for a combination of door panels A and B from different price groups:

| Extra charge | in PG 1 | in PG 2 | in PG 3 | Item no. |
|--|---------|---------|---------|----------|
| for each 100 cm door panel for height 223 and 240 cm | 0,- | | | 95 694 |
| | | | | |

| Cushion fittings | | | Cushion fittings | | |
|--|----|-----------|---|----|-----------|
| | | | | | |
| Cushion fittings (set of 2) for sliding doors for an additional soft stop of both outer doors | N° | 91 257 18 | Additional opening and anti-collision cushioning for all wardrobes with 2 doors pulls the doors into the "open" position and dampens the interaction of the doors | N° | 91 262 18 |

10

2020

Bedroom system CONCEPT ME 310

Height 223/240 cm

Sliding door wardrobes with 20 cm exterior shelf and one horizontal lattice bars

For the wide range of colours please refer to the

"Programme overview concept me 310".

Interior of each wardrobe section: 2 shelves 1 hanging rail

Width 240 cm – with shelf unit

Back panels, 5 mm thick

| | | | | | | | | - |
|--|-----------------------|------|---------------|------|------|---------------------|------|---|
| Sliding door wardrobes | | ŀ | leight 223 cı | n | Н | eight 240 (| cm | |
| Internal depth 58 cm | | | | | | | | |
| 20 100 120 Width 240 cm A B Version 1 A B 2 doors A B 2 door panels A left 2 door panels B right 2 door panels B right | ^r shelf lo | | W240 H223 D69 |) | I | W240 H240 D6 | 59 | |
| Combination of door panels A + B | N° | | 35 240 22 | | | 32 240 22 | | |
| from the <u>same</u> price group | | PG 1 | PG 2 | PG 3 | PG 1 | PG 2 | PG 3 | |
| Combination of door panels A + B from <u>different</u> price groups | N° | | 35 240 23 | | | 32 240 23 | | |
| Basic price + extra charge Extra charges see separate table | | | Basic price: | | | Basic price: | | |
| 12010020Width 240 cmwith 20 cm exterior | [,] shelf ri | | W240 H223 D69 |) | ١ | N240 H240 D6 | 69 | |
| A B Version 1 2 doors 2 door panels A left 2 door panels B right | | | | | | | | |
| Combination of door panels A + B | N° | | 35 240 28 | | | 32 240 28 | | |
| from the <u>same</u> price group | | PG 1 | PG 2 | PG 3 | PG 1 | PG 2 | PG 3 | |
| Combination of door panels A + B from <u>different</u> price groups | N° | | 35 240 29 | | | 32 240 29 | | |
| Basic price + extra charge Extra charges see separate table | | | Basic price: | | | Basic price: | | |

| Price groups | |
|-------------------|--|
| Price group PG 1: | Decors |
| Price group PG 2: | Ristretto nutwood, high-gloss, glossy glasses, crystal mirror, grey mirror |
| Price group PG 3: | Frosted glasses |

Extra charges for "concept me 310" wardrobes for a combination of door panels A and B from different price groups:

| Extra charge | in PG 1 | in PG 2 | in PG 3 | Item no. |
|--|---------|---------|---------|----------|
| for each 120 cm door panel for height 223 and 240 cm | 0,- | | | 95 695 |
| | | | | |

| Cushion fittings | | | Cushion fittings | | |
|--|----|-----------|---|----|-----------|
| | | | | | |
| Cushion fittings (set of 2) for sliding doors for an additional soft stop of both outer doors | N° | 91 257 18 | Additional opening and anti-collision cushioning for all wardrobes with 2 doors pulls the doors into the "open" position and dampens the interaction of the doors | N° | 91 262 18 |

11

All specified sizes in cm are approximative! We reserve the right to make technical changes and poss. printing mistakes!

Price list 2020 - Version: Feb. 2020

2020

Bedroom system **Concept me 310**

Height 223/240 cm

Sliding door wardrobes with 20 cm exterior shelf and one horizontal lattice bars

For the wide range of colours please refer to the

"Programme overview concept me 310".

Interior of each wardrobe section: 2 shelves 1 hanging rail

Width 240 cm – with shelf unit

Back panels, 5 mm thick

| | | | | | | | | - | |
|---|-------------|------|----------------------|------|------|---------------------|------|---|--|
| Sliding door wardrobes | | H | eight 223 c | m | He | eight 240 (| cm | | |
| Internal depth 58 cm | | | | | | | | | |
| 20 100 120 A A B B B B Width 240 cm with 20 cm extering Version 2 2 doors 2 doors 2 door panels A top 2 door panels B bottom | | | W240 H223 D6 | 9 | W | /240 H240 D6 | 69 | | |
| Combination of door panels A + B | N° | | 35 240 32 | | | 32 240 32 | | | |
| from the <u>same</u> price group | | PG 1 | PG 2 | PG 3 | PG 1 | PG 2 | PG 3 | | |
| Combination of door panels A + B | N° | | 35 240 33 | | | 32 240 33 | | | |
| from <u>different</u> price groups Basic price + extra charge Extra charges see separate table | | | Basic price: | | | Basic price: | | | |
| 120 100 201 Width 240 cm with 20 cm exterio | or shelf ri | | W 240 H223 D6 | 9 | W | /240 H240 D6 | 69 | | |
| A A B B B B Version 2 2 doors 2 door panels A top 2 door panels B both | om | | | | | | | | |
| Combination of door panels A + B | N° | | 35 240 38 | | | 32 240 38 | | | |
| from the <u>same</u> price group | | PG 1 | PG 2 | PG 3 | PG 1 | PG 2 | PG 3 | | |
| Combination of door panels A + B from <u>different</u> price groups | N° | | 35 240 39 | | | 32 240 39 | | | |
| Basic price + extra charge Extra charges see separate table | | | Basic price: | | | Basic price: | | | |

| Price groups | |
|-------------------|--|
| Price group PG 1: | Decors |
| Price group PG 2: | Ristretto nutwood, high-gloss, glossy glasses, crystal mirror, grey mirror |
| Price group PG 3: | Frosted glasses |

Extra charges for "concept me 310" wardrobes for a combination of door panels A and B from different price groups:

| Extra charge | in PG 1 | in PG 2 | in PG 3 | Item no. |
|--|---------|---------|---------|----------|
| for each 120 cm door panel for height 223 and 240 cm | 0,- | | | 95 695 |
| | | | | |

| Cushion fittings | | | Cushion fittings | | |
|--|----|-----------|---|----|-----------|
| | | | | | |
| Cushion fittings (set of 2) for sliding doors for an additional soft stop of both outer doors | N° | 91 257 18 | Additional opening and anti-collision cushioning for all wardrobes with 2 doors pulls the doors into the "open" position and dampens the interaction of the doors | N° | 91 262 18 |

All specified sizes in cm are approximative! We reserve the right to make technical changes and poss. printing mistakes!

Price list 2020 - Version: Feb. 2020

Bedroom system

Height 223/240 cm

Sliding door wardrobes with 20 cm exterior shelf and one horizontal lattice bars

For the wide range of colours please refer to the "Programme overview concept me 310".

"Programme overview concept me 3 to

Interior of each wardrobe section: 2 shelves 1 hanging rail

Width 280 cm – with shelf unit Sliding door wardrobes Heigh

with 20 cm exterior shelf left

N°

PG 1

Width 280 cm

2 door panels A left

2 door panels B right

Version 1

2 doors

 Mit
 Back panels, 5 mm thick

 Height 223 cm
 Height 240 cm

 W280 H223 D69
 W280 H240 D69

 35 280 22
 32 280 22

 PG 2
 PG 3
 PG 1
 PG 2
 PG 3

| | | | PG I | PG 2 | PG 3 | PG I | PG 2 | PG 3 | |
|--|--|---------|------|----------------------------------|------|------|----------------------------------|------|--|
| Combination of door from <u>different</u> price g Basic price + extra ch | roups | N° | | 35 280 23 Basic price: | | | 32 280 23 Basic price: | | |
| Extra charges see sep | parate table | | | | | | | | |
| 40 100 120 20 | Width 280 cm with 20 cm exterior | shelf r | | N280 H223 D69 |) | W | /280 H240 D6 | 69 | |
| A B A B | Version 1 2 doors 2 door panels A left 2 door panels B right | | | | | | | | |
| Combination of door | | N° | | 35 280 28 | | | 32 280 28 | | |
| from the <u>same</u> price g | Jroup | | PG 1 | PG 2 | PG 3 | PG 1 | PG 2 | PG 3 | |
| Combination of door from <u>different</u> price g | | N° | | 35 280 29 | | | 32 280 29 | | |
| Basic price + extra ch Extra charges see sep | | | | Basic price: | | | Basic price: | | |

| Price groups | |
|-------------------|--|
| Price group PG 1: | Decors |
| Price group PG 2: | Ristretto nutwood, high-gloss, glossy glasses, crystal mirror, grey mirror |
| Price group PG 3: | Frosted glasses |

Extra charges for "concept me 310" wardrobes for a combination of door panels A and B from different price groups:

| Extra charge | in PG 1 | in PG 2 | in PG 3 | Item no. |
|--|---------|---------|---------|----------|
| for each 140 cm door panel for height 223 and 240 cm | 0,- | | | 95 696 |
| | | | | |

| Cushion fittings | | | Cushion fittings | | |
|--|----|-----------|---|----|-----------|
| | | | | | |
| Cushion fittings (set of 2) for sliding doors for an additional soft stop of both outer doors | N° | 91 257 18 | Additional opening and anti-collision cushioning for all wardrobes with 2 doors pulls the doors into the "open" position and dampens the interaction of the doors | N° | 91 262 18 |

13

Internal depth 58 cm

В

В

20 120 100 40

A

А

Bedroom system **Concept me 310**

Height 223/240 cm

Sliding door wardrobes with 20 cm exterior shelf and one horizontal lattice bars

For the wide range of colours please refer to the

"Programme overview concept me 310".

Interior of each wardrobe section: 2 shelves 1 hanging rail

Width 280 cm – with shelf unit

| Sliding do | oor wardrobes | | | leight 223 ci | n | ŀ | leight 240 (| cm | ĺ |
|---|--|---------|-------|---------------|------|------|--------------|------|---|
| Internal depth 58 cr | | | | | | | 5 | | |
| A A B B | Width 280 cm with 20 cm exterior Version 2 2 doors 2 door panels A top 2 door panels B bottom | | eft | W280 H223 D69 |) | | W280 H240 D6 | 69 | |
| Combination of door pa | | N° | | 35 280 32 | | | 32 280 32 | | |
| from the <u>same</u> price gr | oup | | PG 1 | PG 2 | PG 3 | PG 1 | PG 2 | PG 3 | |
| Combination of door pa from <u>different</u> price gro | | N° | | 35 280 33 | | | 32 280 33 | | |
| Basic price + extra chai Extra charges see sepa | rge | | | Basic price: | | | Basic price: | | |
| | Width 280 cm with 20 cm exterior | shelf i | right | W280 H223 D69 |) | | W280 H240 D6 | 69 | |
| A A B B | Version 2 2 doors 2 door panels A top 2 door panels B bottom | | | | | | | | |
| Combination of door pa | | N° | | 35 280 38 | | | 32 280 38 | | |
| from the <u>same</u> price gro | oup | | PG 1 | PG 2 | PG 3 | PG 1 | PG 2 | PG 3 | |
| Combination of door pa from <u>different</u> price gro | | N° | | 35 280 39 | | | 32 280 39 | | |
| Basic price + extra char Extra charges see sepa | rge | | | Basic price: | | | Basic price: | | |

| Price groups | |
|-------------------|--|
| Price group PG 1: | Decors |
| Price group PG 2: | Ristretto nutwood, high-gloss, glossy glasses, crystal mirror, grey mirror |
| Price group PG 3: | Frosted glasses |

Extra charges for "concept me 310" wardrobes for a combination of door panels A and B from different price groups:

| Extra charge | in PG 1 | in PG 2 | in PG 3 | Item no. |
|--|---------|---------|---------|----------|
| for each 140 cm door panel for height 223 and 240 cm | 0,- | | | 95 696 |
| | | | | |

| Cushion fittings | | | Cushion fittings | | |
|--|----|-----------|---|----|-----------|
| | | | | | |
| Cushion fittings (set of 2) for sliding doors for an additional soft stop of both outer doors | N° | 91 257 18 | Additional opening and anti-collision cushioning for all wardrobes with 2 doors pulls the doors into the "open" position and dampens the interaction of the doors | N° | 91 262 18 |

concept

Bedroom system concept me 310

Height 223/240 cm

Sliding door wardrobes with 20 cm exterior shelf and one horizontal lattice bars

For the wide range of colours please refer to the "Programme overview concept me 310".

Interior of each wardrobe section: 2 shelves 1 hanging rail

Width 320 cm – with shelf unit

| Sliding door wardrobes | | ŀ | leight 223 c | m | H | leight 240 | cm | |
|--|---------|------|---------------|------|------|---------------------|------|--|
| Internal depth 58 cm | | | | | | | | |
| Zature Interference Width 320 cm A B Width 320 cm A B Version 1 2 doors 2 doors 2 door panels A left 2 door panels B right | shelf I | eft | W320 H223 D69 |) | | W 320 H240 D | 69 | |
| Combination of door panels A + B | N° | | 35 320 22 | | | 32 320 22 | | |
| from the <u>same</u> price group | | PG 1 | PG 2 | PG 3 | PG 1 | PG 2 | PG 3 | |
| Combination of door panels A + B from <u>different</u> price groups | N° | | 35 320 23 | | | 32 320 23 | ; | |
| Basic price + extra charge Extra charges see separate table | | | Basic price: | | | Basic price: | | |
| 60 100 100 402α Width 320 cm with 20 cm exterior | shelf r | ight | W320 H223 D69 |) | | W320 H240 D | 69 | |
| A B Version 1 2 doors 2 door panels A left 2 door panels B right | | | | | | | | |
| Combination of door panels A + B | N° | | 35 320 28 | | | 32 320 28 | } | |
| from the <u>same</u> price group | | PG 1 | PG 2 | PG 3 | PG 1 | PG 2 | PG 3 | |
| Combination of door panels A + B from <u>different</u> price groups | N° | | 35 320 29 | | | 32 320 29 | | |
| Basic price + extra charge Extra charges see separate table | | | Basic price: | | | Basic price: | | |

| Price groups | |
|-------------------|--|
| Price group PG 1: | Decors |
| Price group PG 2: | Ristretto nutwood, high-gloss, glossy glasses, crystal mirror, grey mirror |
| Price group PG 3: | Frosted glasses |

Extra charges for "concept me 310" wardrobes for a combination of door panels A and B from different price groups:

| Extra charge | in PG 1 | in PG 2 | in PG 3 | Item no. |
|--|---------|---------|---------|----------|
| for each 160 cm door panel for height 223 and 240 cm | 0,- | | | 95 697 |
| | | | | |

| Cushion fittings | | | Cushion fittings | | |
|--|----|-----------|---|----|-----------|
| | | | | | |
| Cushion fittings (set of 2) for sliding doors for an additional soft stop of both outer doors | N° | 91 257 18 | Additional opening and anti-collision cushioning for all wardrobes with 2 doors pulls the doors into the "open" position and dampens the interaction of the doors | N° | 91 262 18 |

15

concept

2020

Bedroom system concept me 310

Height 223/240 cm

Sliding door wardrobes with 20 cm exterior shelf and one horizontal lattice bars

For the wide range of colours please refer to the

"Programme overview concept me 310".

Interior of each wardrobe section: 2 shelves 1 hanging rail

Back panels, 5 mm thick

Width 320 cm – with shelf unit

| Sliding d | oor wardrobes | | | Height 223 c | m | Н | eight 240 c | cm | |
|--|--|----|------|---------------|------|------|--------------|------|--|
| Internal depth 58 c | n | | | | | | | | |
| 2040 100 100 60 A A B B | Width 320 cm with 20 cm exterior Version 2 2 doors 2 door panels A top 2 door panels B bottom | | eft | W320 H223 D69 |) | , | N320 H240 D6 | 59 | |
| Combination of door p | | N° | | 35 320 32 | | | 32 320 32 | | |
| from the <u>same</u> price gr | from the <u>same</u> price group | | PG 1 | PG 2 | PG 3 | PG 1 | PG 2 | PG 3 | |
| Combination of door p | | N° | | 35 320 33 | | | 32 320 33 | | |
| Basic price + extra cha Extra charges see sepa | rge | | | Basic price: | | | Basic price: | | |
| 60 100 100 40/20 A A A B B B | Width 320 cm with 20 cm exterior Version 2 2 doors 2 door panels A top 2 door panels B bottom | | ight | W320 H223 D69 |) | N | N320 H240 D6 | 69 | |
| Combination of door panels A + B from the <u>same</u> price group | | N° | | 35 320 38 | | | 32 320 38 | | |
| | | | PG 1 | PG 2 | PG 3 | PG 1 | PG 2 | PG 3 | |
| Combination of door panels A + B from <u>different</u> price groups | | N° | | 35 320 39 | | | 32 320 39 | | |
| Basic price + extra cha Extra charges see sepa | rge | | | Basic price: | | | Basic price: | | |

| Price groups | |
|-------------------|--|
| Price group PG 1: | Decors |
| Price group PG 2: | Ristretto nutwood, high-gloss, glossy glasses, crystal mirror, grey mirror |
| Price group PG 3: | Frosted glasses |

Extra charges for "concept me 310" wardrobes for a combination of door panels A and B from different price groups:

| Extra charge | in PG 1 | in PG 2 | in PG 3 | Item no. |
|--|---------|---------|---------|----------|
| for each 160 cm door panel for height 223 and 240 cm | 0,- | | | 95 697 |
| | | | | |

| Cushion fittings | | | Cushion fittings | | |
|--|----|-----------|---|----|-----------|
| | | | | | |
| Cushion fittings (set of 2) for sliding doors for an additional soft stop of both outer doors | N° | 91 257 18 | Additional opening and anti-collision cushioning for all wardrobes with 2 doors pulls the doors into the "open" position and dampens the interaction of the doors | N° | 91 262 18 |

16



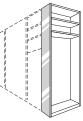
310

Height 223/240 cm

Accessories for 20 cm exterior shelf

concept me

Basic equipment of the 20 cm exterior shelf 2 x shelf, width 55 cm, depth 18 cm, 32 mm thick 1 x crystal mirror panel, width 20 cm



| Accessories for | ^r 20 cm exterior sh | elf | |
|-----------------------|---|-----|---|
| | | | |
| | | | W55 D18 32 mm thick |
| | | N° | 91 670 00 |
| | Additional shelf | | |
| | in body colour | | W2x55 D18 |
| | | | 32 mm thick |
| | Additional shelf set of 2 in body colour | N° | 91 670 02 |
| | | | length 55 cm |
| 0 | Metal rod frosted aluminium for trousers, scarves, shawls etc. | N° | 91 671 00 |
| $\overline{\langle}$ | Storage trays | | W3x12 H5 D16 |
| | set of 3 frosted aluminium to be mounted on the left and right side inside the wardrobe | N° | 91 667 00 |
| | | | length 21 cm |
| | Clothes hanger holder | N° | 91 668 00 |
| CO | frosted aluminium to be mounted on the back panel | N | |
| | Metal hooks | | length 4 x 8 cm |
| () () () | set of 4 frosted aluminium to be mounted on the back panel | N° | 91 661 00 |
| | | | W37 H87 |
| | • • • • | N° | 99 016 00 |
| | Crystal mirror for self-assembly on the back side | | |
| | LED light-band* | | for wardrobe height 223 cm length 215 cm |
| | set of 2 to be mounted on the left and right inside the wardrobe | N° | 97 412 00 |
| | -band (A+, BEL139- ngeable lamps, activati- | | for wardrobe height 240 cm length 232 cm |
| on via remote control | | N° | 97 413 00 |

